

# Antenna YC0010AA Datasheet

#### **Antenna Services**

Version: 1.5

OC (Antenna Only): YC0010AA

OC (Antenna + EVB): YC0010AAEVB

Date: 2021-12-23

Status: Released



At Quectel, our aim is to provide timely and comprehensive services to our customers. If you require any assistance, please contact our headquarters:

#### Quectel Wireless Solutions Co., Ltd.

Building 5, Shanghai Business Park Phase III (Area B), No.1016 Tianlin Road, Minhang District, Shanghai 200233, China

Tel: +86 21 5108 6236 Email: info@quectel.com

#### Or our local offices. For more information, please visit:

http://www.quectel.com/support/sales.htm.

#### For technical support, or to report documentation errors, please visit:

http://www.quectel.com/support/technical.htm.

Or email us at: support@quectel.com.

# **Legal Notices**

We offer information as a service to you. The provided information is based on your requirements and we make every effort to ensure its quality. You agree that you are responsible for using independent analysis and evaluation in designing intended products, and we provide reference designs for illustrative purposes only. Before using any hardware, software or service guided by this document, please read this notice carefully. Even though we employ commercially reasonable efforts to provide the best possible experience, you hereby acknowledge and agree that this document and related services hereunder are provided to you on an "as available" basis. We may revise or restate this document from time to time at our sole discretion without any prior notice to you.

## **Use and Disclosure Restrictions**

## **License Agreements**

Documents and information provided by us shall be kept confidential, unless specific permission is granted. They shall not be accessed or used for any purpose except as expressly provided herein.

# Copyright

Our and third-party products hereunder may contain copyrighted material. Such copyrighted material shall not be copied, reproduced, distributed, merged, published, translated, or modified without prior written consent. We and the third party have exclusive rights over copyrighted material. No license shall be granted or conveyed under any patents, copyrights, trademarks, or service mark rights. To avoid ambiguities, purchasing in any form cannot be deemed as granting a license other than the normal non-exclusive, royalty-free license to use the material. We reserve the right to take legal action for noncompliance with abovementioned requirements, unauthorized use, or other illegal or malicious use of the material.

Antenna\_Datasheet 1 / 16



#### **Trademarks**

Except as otherwise set forth herein, nothing in this document shall be construed as conferring any rights to use any trademark, trade name or name, abbreviation, or counterfeit product thereof owned by Quectel or any third party in advertising, publicity, or other aspects.

#### **Third-Party Rights**

This document may refer to hardware, software and/or documentation owned by one or more third parties ("third-party materials"). Use of such third-party materials shall be governed by all restrictions and obligations applicable thereto.

We make no warranty or representation, either express or implied, regarding the third-party materials, including but not limited to any implied or statutory, warranties of merchantability or fitness for a particular purpose, quiet enjoyment, system integration, information accuracy, and non-infringement of any third-party intellectual property rights with regard to the licensed technology or use thereof. Nothing herein constitutes a representation or warranty by us to either develop, enhance, modify, distribute, market, sell, offer for sale, or otherwise maintain production of any our products or any other hardware, software, device, tool, information, or product. We moreover disclaim any and all warranties arising from the course of dealing or usage of trade.

# **Privacy Policy**

To implement module functionality, certain device data are uploaded to Quectel's or third-party's servers, including carriers, chipset suppliers or customer-designated servers. Quectel, strictly abiding by the relevant laws and regulations, shall retain, use, disclose or otherwise process relevant data for the purpose of performing the service only or as permitted by applicable laws. Before data interaction with third parties, please be informed of their privacy and data security policy.

# **Disclaimer**

- a) We acknowledge no liability for any injury or damage arising from the reliance upon the information.
- b) We shall bear no liability resulting from any inaccuracies or omissions, or from the use of the information contained herein.
- c) While we have made every effort to ensure that the functions and features under development are free from errors, it is possible that they could contain errors, inaccuracies, and omissions. Unless otherwise provided by valid agreement, we make no warranties of any kind, either implied or express, and exclude all liability for any loss or damage suffered in connection with the use of features and functions under development, to the maximum extent permitted by law, regardless of whether such loss or damage may have been foreseeable.
- d) We are not responsible for the accessibility, safety, accuracy, availability, legality, or completeness of information, advertising, commercial offers, products, services, and materials on third-party websites and third-party resources.

Copyright © Quectel Wireless Solutions Co., Ltd. 2021. All rights reserved.

Antenna\_Datasheet 2 / 16



# **About the Document**

# **Revision History**

Version	Date	Author	Note
-	2020-09-22	Kenny YIN	Creation of the document
1.0	2020-09-22	Kenny YIN	First official release
1.1	2021-01-12	Kenny YIN	Updated the antenna image in Chapter 2.
1.2	2021-08-10	Aria CHU	Updated the data (Chapters 3 and 4.5).
1.3	2021-09-28	Aria CHU	Added the new OC YC0010AAEVB on the cover.
1.4	2021-11-30	Aria CHU	Updated the product description in Chapter 1.
1.5	2021-12-23	Aria CHU	Updated the data (Chapter 4.6).

Antenna\_Datasheet 3 / 16



#### **Contents**

Ab	out th	e Document	3
Со	ntents	5	4
1	Prod	luct Description	5
		•	
2	Prod	luct Features	5
3	Prod	luct Specifications	6
4	Over	rall Performance	7
	4.1.	Test Environment	7
	4.2.	Return Loss	8
	4.3.	Efficiency	8
	4.4.	Gain	8
	4.5.	Radiation Pattern	9
	4.6.	Reference PCB Design (Unit: mm)	11
5	Prod	duct Size (mm)	12
6	Relia	ability Test	13
	6.1.	Vibration Resistance	13
	6.2.	Drop and Shock Tests	13
	6.3.	Resistance to Soldering Heat	13
	6.4.	Adhesive Strength of Termination	13
	6.5.	Bending Resistance Test	14
	6.6.	Moisture Proof	14
	6.7.	High Temperature Endurance	14
	6.8.	Low Temperature Endurance	14
	6.9.	Temperature Cycle Test	14
7	Reflo	ow Soldering Standard Condition	15
8	Pack	kaging and Dimensions	15
	8.1.	Plastic Tape	15
	82	Reel (3000 pcs/reel)	16



## 1 Product Description

Quectel Wi-Fi antenna covers 2.4 GHz, 5 GHz, and up to 7 GHz bands, fully satisfying customers' requirements for Wi-Fi 5, Wi-Fi 6, and Wi-Fi 6E. There are various antenna types, including built-in FPC antenna, ceramic patch antenna, and other external antennas of different shapes or sizes. The antenna performance meets the customers' demands for efficiency, gain, and radiation and ensures the superior experience of the customers' products in use.

We provide comprehensive antenna design support such as simulation, testing and manufacturing for custom antenna solutions to meet your specific application needs.

#### 2 Product Features

- Wi-Fi/Bluetooth
- High efficiency
- Excellent performance



Antenna\_Datasheet 5 / 16



# 3 Product Specifications

Passive Electrical Specifications		
Frequency Range	2400–2500 MHz	
Input Impendence	50 Ω	
Return Loss	≤ -10.2	
Efficiency	71 % (average)	
Gain	≤ 5.0 dBi	
Polarization Type	Linear	
Mechanical Specifications		
Antenna Size	5.2 mm × 2.0 mm × 1.2 mm	
Casing	-	
Radiator	Ceramic patch	
Connector Type	SMD	
Working Temperature	-40 °C to +85 °C	
Radome Color	-	

Antenna\_Datasheet 6 / 16



## **4 Overall Performance**

#### 4.1. Test Environment

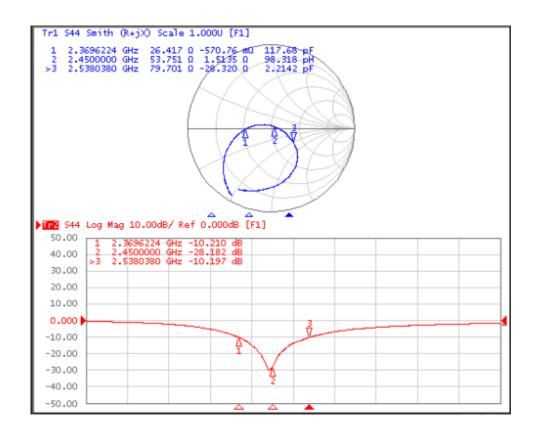
- KEYSIGHT VNA Network Analyzer E5063A, 100 kHz 8.5 GHz
- RayZone® 2800 Chamber 5G (FR1) SISO/MIMO, 600 MHz 8.5 GHz



Antenna\_Datasheet 7 / 16



#### 4.2. Return Loss



Frequency (MHz)	2369	2450	2538
Return Loss	-10.2	-28.2	-10.2

# 4.3. Efficiency

Frequency (MHz)	2400	2450	2500
Efficiency (%)	70.2	71.1	71.2

#### 4.4. Gain

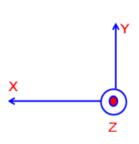
Frequency (MHz)	2400	2450	2500
Gain (dBi)	4.52	4.97	4.85

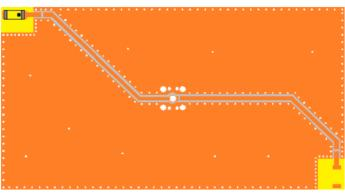
Antenna\_Datasheet 8 / 16

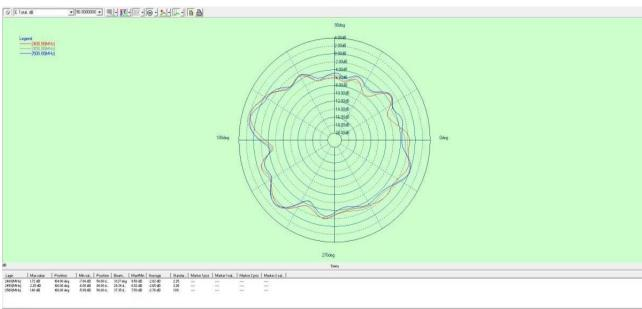


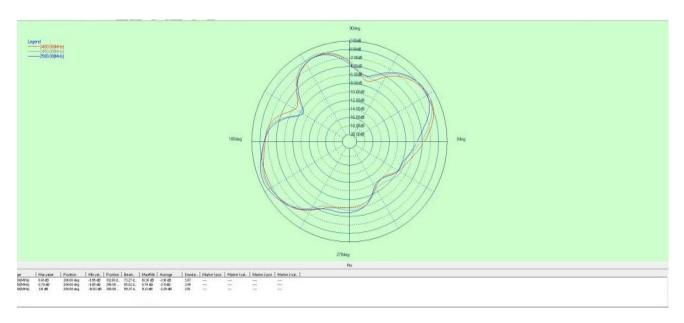
## 4.5. Radiation Pattern

#### coordinates:



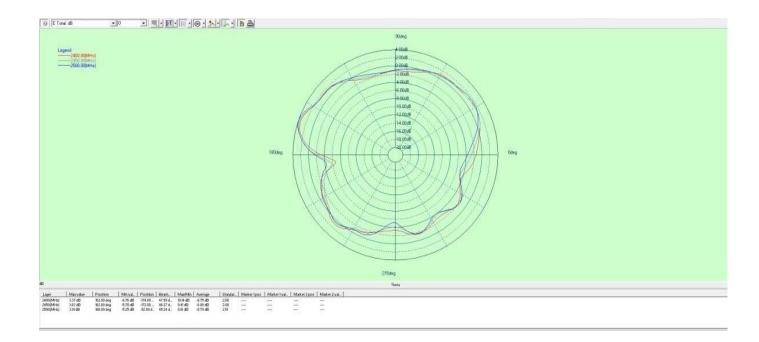


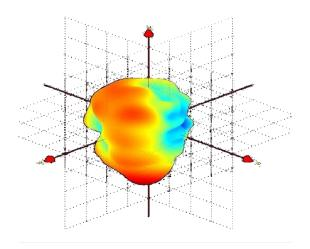




Antenna\_Datasheet 9 / 16



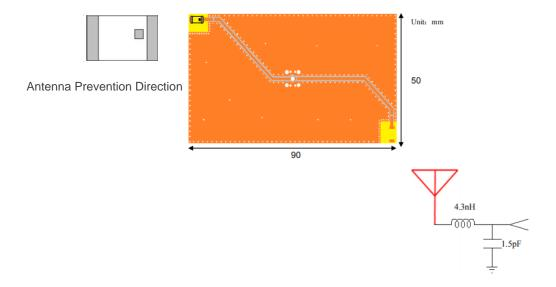


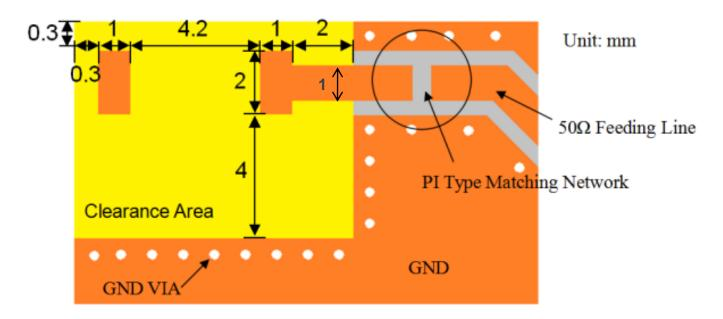


Antenna\_Datasheet 10 / 16



# 4.6. Reference PCB Design (Unit: mm)

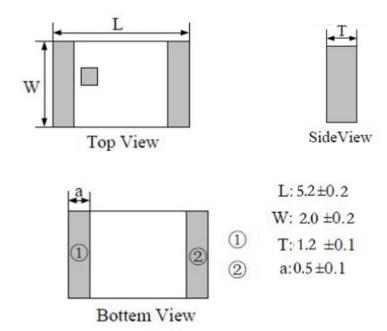




Antenna\_Datasheet 11 / 16



# 5 Product Size (mm)



Unit: mm

Antenna\_Datasheet 12 / 16



#### 6 Reliability Test

Temperature Range	25 ±5 °C
Relative Humidity Range	55–75 %
Operating Temperature Range	-40 °C to +85 °C
Storage Temperature Range	-40 °C to +85 °C

#### 6.1. Vibration Resistance

The device should fulfil the electrical specification after being applied to the vibration of 10–55 Hz with amplitude of 1.5 mm for 2 hours in X, Y and Z directions respectively.

#### 6.2. Drop and Shock Tests

The device should have no mechanical damage after dropping onto the hard wooden board from the height of 100 cm for 3 times at each facet of the 3 dimensions of the device.

## 6.3. Resistance to Soldering Heat

The device should have no damage after pre-heating at 120-150 °C for 120 seconds and immersion in Sn solder at  $255 \pm 10$  °C for  $5 \pm 0.5$  seconds, or electric iron at  $300 \pm 10$  °C for  $3 \pm 0.5$  seconds.

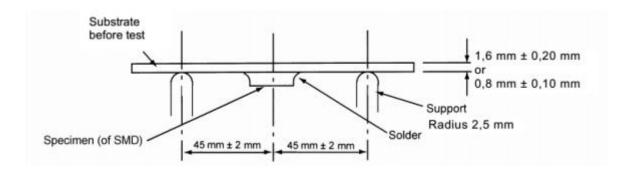
## 6.4. Adhesive Strength of Termination

The device should have no remarkable damage or removal of the termination after horizontal force of 5 N ( $\leq$  0603); 10 N (> 0603) for 10  $\pm$ 1 seconds.

Antenna\_Datasheet 13 / 16



#### 6.5. Bending Resistance Test



Weld the product to the central part of the PCB with the thickness 1.6  $\pm$ 0.2 mm or 0.8  $\pm$ 0.1 mm as the illustration shows, and keep exerting force arrow-ward on it at speed of 1 mm/s, and hold for 5  $\pm$ 1 seconds at the position of 1.5 mm bending distance, so far, any peeling-off of the product metal coating should not be detected.

#### 6.6. Moisture Proof

The device should fulfil the electrical specification after being exposed to the temperature 60 ±2 °C and the relative humidity 90–95 % for 96 hours and experiencing 1–2 hours recovery time under normal condition.

#### 6.7. High Temperature Endurance

The device should fulfil the electrical specification after being exposed to temperature 85 ±5 °C for 96 ±2 hours and experiencing 1–2 hours recovery time under normal temperature.

#### 6.8. Low Temperature Endurance

The device should fulfil the electrical specification after being exposed to the temperature -40 ±5 °C for 96 ±2 hours and experiencing 2 hours recovery time under normal temperature.

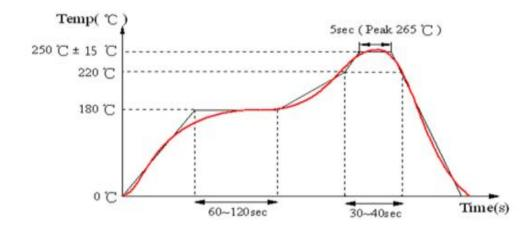
## 6.9. Temperature Cycle Test

The device should fulfil the electrical specification after being exposed to the low temperature -40 °C and high temperature +85 °C for 30 ±2 minutes each by 5 cycles and experiencing 1 to 2 hours recovery time under normal temperature.

Antenna\_Datasheet 14 / 16

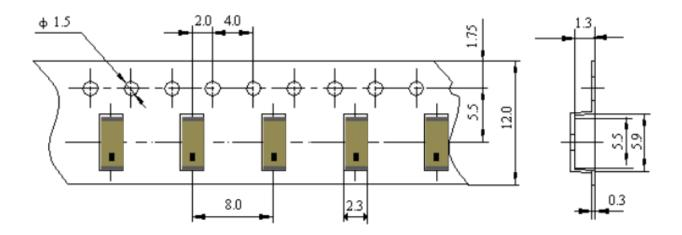


## 7 Reflow Soldering Standard Condition



# 8 Packaging and Dimensions

## 8.1. Plastic Tape



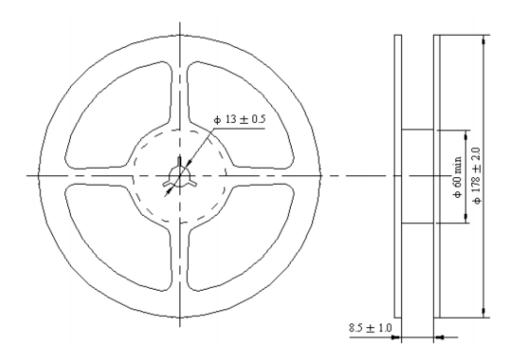
#### Packaging Note:

Reserve 150–200 mm of space at the trailing end of the carrier, 250–300 mm of space at the front end of the carrier and a further 250 mm space of cover tape at the front end of the carrier.

Antenna\_Datasheet 15 / 16



# 8.2. Reel (3000 pcs/reel)



Antenna\_Datasheet 16 / 16